

# A Message From the CEO



Subzero Engineering is dedicated to optimizing the cooling of data centers. From 2005 to present day, our team of engineers has modeled thousands of data centers with the aim of lowering energy consumption, increasing AC cooling capacity and increasing the reliability of cold supply air to IT equipment. This pursuit has led to industry-changing products that facilitate airflow management.

Subzero's corporate office and manufacturing facility resides in Draper, Utah. From here, we build and ship our containment products worldwide.

We currently have offices and containment demonstration facilities in four continents.

We invite you to stop by one of our showrooms.

You will meet our amazing team and discover our passion toward airflow management.

Larry Mainers, CEO

## **Table of Contents**



What We Do		1-2
Engineering		3-4
Design		5-6
Manufacture		7-8
Doors		9
SKUS		9
Single Sliding Doo	or	10
<b>Dual Sliding Door</b>		11
Hinged Door		12
Roof Systems		13
SKUS		13
Polar Cap		14
Polar Roof		15
Rack Hat (Soft Containm	ient)	17
SKUS		18
Rack Hat		19
Strip Door		20
Panels (Hard Containme	nt)	21
SKUS		22
I-40 Panels		23
I-25 Panels		24
Airflow Management Pro	ducts	25
SKUS		25-26
The Cube		27
CRACup AC Exter	nsion	28
Velocity Adjustor Polar Booth		29 30
Egg Crate Ceiling	Tile	31
Arctic Enclosure – Racks		33-34
Rack-Based Containmer		35-36
Professional Installation		37-38
Wireless Monitoring – Po		39-40
ICE Door		41-42
Custom Work		43-44
Technical Furniture		45
Data Center Display Desk		
Data Center Lab E	•	46 47



# What We Do

**ENGINEER** 

**DESIGN** 





We create custom data center solutions through our unique blend of engineering, design, manufacturing, installation, and monitoring. Our creative team can provide simple, modular, or complex custom solutions. Subzero Engineering is the leader in data center airflow solutions.

### **MANUFACTURE**

### **MONITOR**

### **INSTALL**

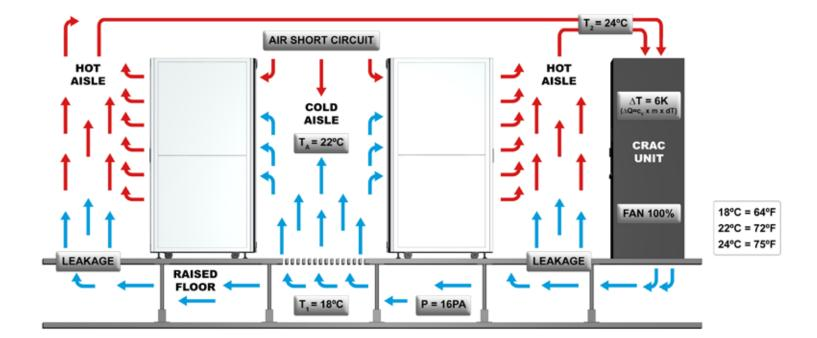


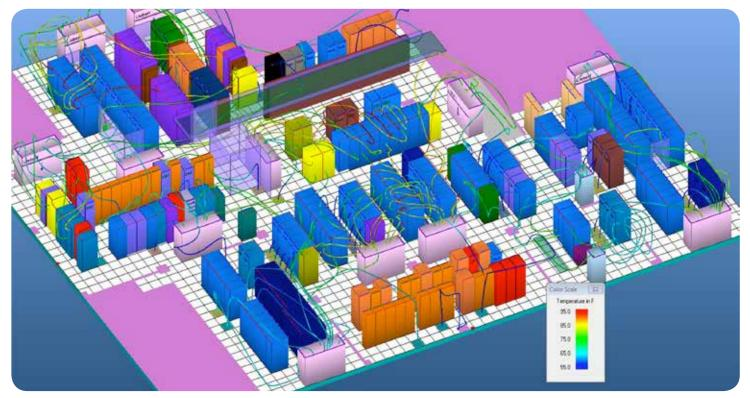


# Engineering

The first step to managing what matters as it relates to data center airflow is to understand the environment. Our United States Department of Energy trained engineers are qualified as Data Center Energy Practitioners (DCEP).

This enables Subzero to evaluate the energy status and efficiency opportunities in the data center. Our engineers assist our customers to identify areas for improvement, implementation of infrastructure and operations, best management practices, and the measurement of the Power Usage Effectiveness (PUE). We use tools such as Computational Fluid Dynamics (CFD) and the DOE Data Center Energy Profiler software Tool Suite (DC Pro). These tools enable our engineers to create a data center energy profile that gives our customers an idea of how energy is being used, as well as detailed energy assessments on critical data center systems such as cooling and electrical use.





Subzero Engineering has performed over 1,000 CFD studies.



Gordon Johnson

DCEP/CFD

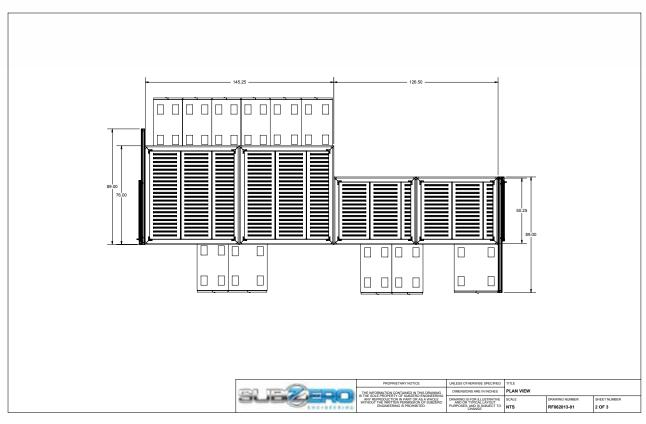
Professional



Superior containment requires intelligent design. This ensures proper fit and finish. Our engineering department creates full-scale mechanical drawings of each containment POD. Depictions in 3D can also be created to help our customers see what their containment system will look like. Accurate drawings are the foundation of the process from quote to project completion.

These drawings are used by our installation teams for accurate on-site implementation.







- Airflow Management Products
  - o Cable cutout covers
  - Subfloor velocity adjustors
  - Flow through ceiling grills
- Hot Aisle Containment
- Cold Aisle Containment
- Cabinets
- Power
- · Monitoring and Sensors







**Single Sliding Door** 



**Dual Sliding Door** 



Hinged Door with Side Panel

### SKU# I-40 Door Series

Clear Anodized Finish	
4.1.401.10005	Single Sliding Door
4.1.401.10010	Double Sliding Door
4.1.401.10015	Hinged Door
4.1.401.10020	Hinged Door with Side Panel
4 1 401 10025	Dual Hinged Door

### Black Anodized Finish

4.1.402.10005	Single Sliding Door
4.1.402.10010	Double Sliding Door
4.1.402.10015	Hinged Door
4.1.402.10020	Hinged Door with Side Panel
4.1.402.10025	Dual Hinged Door

### SKU# Lite Series Aisle End Doors

Clear Anodized Finish	
4.1.101.10005	Single Sliding Door
4.1.101.10010	Double Sliding Door
Black Anodized Finish	

4.1.102.10005	Single Sliding Door
4.1.102.10010	Double Sliding Door

Note: All doors can be equipped with an auto closer system. All doors are ordered with a custom height and width.



### **Doors & Frame**

### **PHYSICAL PROPERTIES**

<u>Property:</u> <u>Material:</u> <u>Result:</u>
Tensile Strength Aluminum 22,000 psi

### **FEATURES**

Typical size of 89.00" W x 80.00" H

Frame attaches to floor

Floor supports the total door weight

Nylon roller bearing wheels

### **Clear Panels**

### **PHYSICAL PROPERTIES**

Property:	Test:	Result:
Thickness	-	.125"
Rockwell H.	ASTM D785	M-100
Tensile Strength	ASTM D638	11M psi
Light Trans.	ASTM D1003	91-92%

### **FLAMMABILITY**

Property:	<u>lest:</u>	Result:
Smoke Dev.	ASTM E84	385
Flame Spread	ASTM E84	140
Horizontal Burn	ASTM D635	1.18 in/min
UL Horizontal	UL94	94 HB

### **Shipping**

### **PHYSICAL PROPERTIES**

Property: Result:

Weight 300 lbs. Approx.

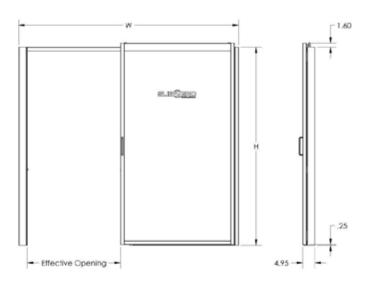
Components 4 Major Components

The I-40 Single Sliding Door is designed with one sliding door and is recommended for both hot and cold aisle containment. The door can be designed to slide open to the left or right for easy access to the aisle. This design works perfectly where there are obstructions or where space is limited on the face of the cabinets. The no-threshold design prevents tripping hazards, and the quality material and sturdy construction ensures a superior product. The I-40 Single Sliding Door can be custom manufactured to fit any cabinet size. The black or clear anodized finishes also complement all rack colors.

### **Key Features**

- Custom Sizes
- No Threshold
- Rigid Design
- · Clear Panels for Better Visibility
- · Smooth Actuation
- · Included Installation Kit
- Self Supporting

- · Left or Right Hand Open
- · Clear or Black Anodized Finish
- Digital/Keyed Lock
- Automatic Door Closer





**Doors & Frame** 

### **PHYSICAL PROPERTIES**

<u>Property:</u> <u>Material:</u> <u>Result:</u>
Tensile Strength Aluminum 22,000 psi

### **FEATURES**

Typical size of 89.00" W x 80.00" H

Frame attaches to floor

Floor supports the total door weight

Nylon roller bearing wheels

### **Clear Panels**

### **PHYSICAL PROPERTIES**

 Property:
 Test:
 Result:

 Thickness
 .125"

 Rockwell H.
 ASTM D785
 M-100

 Tensile Strength
 ASTM D638
 11M psi

 Light Trans.
 ASTM D1003
 91-92%

### **FLAMMABILITY**

 Property:
 Test:
 Result:

 Smoke Dev.
 ASTM E84
 385

 Flame Spread
 ASTM E84
 140

 Horizontal Burn
 ASTM D635
 1.18 in/min

 UL Horizontal
 UL94
 94 HB

### **Shipping**

### **PHYSICAL PROPERTIES**

Property: Result:

Weight 355 lbs. Approx.

Components 5 Major Components

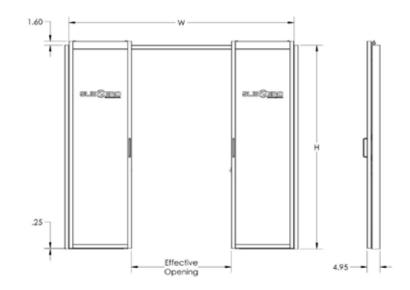
The I-40 Dual Sliding Door is designed with two sliding doors (one to the left and one to the right) and is recommended for both hot and cold aisle containment.

The no-threshold design prevents tripping hazards, and the quality material and sturdy construction ensures a superior product. The black or clear anodized finishes also complement all rack colors.

### **Key Features**

- Custom Sizes
- No Threshold
- Rigid Design
- · Clear Panels for Better Visibility
- · Smooth Actuation
- · Included Installation Kit
- Self Supporting

- · Clear or Black Anodized Finish
- Digital/Keyed Lock
- Automatic Door Closer





**Doors & Frame** 

### **PHYSICAL PROPERTIES**

Property: Material: Result:

Tensile Strength Aluminum 22,000 psi

### **FEATURES**

Typical size of 56.00" W x 80.00" H

Frame attaches to floor

Floor supports the total door weight

Lift off hinges

### **Clear Panels**

### PHYSICAL PROPERTIES

Property:	Test:	Result:
Thickness	-	.125"
Rockwell H.	ASTM D785	M-100
Tensile Strength	ASTM D638	11M psi
Light Trans.	ASTM D1003	91-92%

### **FLAMMABILITY**

Property:	Test:	Result:
Smoke Dev.	ASTM E84	385
Flame Spread	ASTM E84	140
Horizontal Burn	ASTM D635	1.18 in/min
UL Horizontal	UL94	94 HB

### **Shipping**

### **PHYSICAL PROPERTIES**

Property: Result:

Weight 250 lbs. Approx.

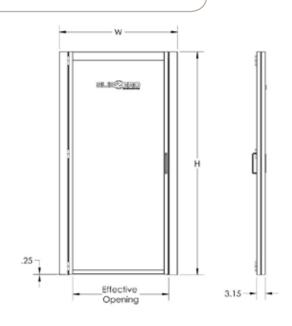
Components 4 Major Components

The I-40 Hinged Door system is designed to swing to the left or right depending on the need of the area. The I-40 Hinged Door is recommended for either hot aisle or cold aisle containment. The no-threshold design prevents tripping hazards, the quality material and sturdy construction ensures a superior product. It combines cost-effectiveness and sturdy construction which allows for maximum efficiency in containment. The black or clear anodized finishes also complement all rack colors.

### **Key Features**

- Custom Sizes
- · No Threshold
- Rigid Design
- · Clear Panels for Better Visibility
- Smooth Actuation
- · Included Installation Kit
- Self Supporting

- · Left or Right Hand Open
- · Clear or Black Anodized Finish
- Digital/Keyed Lock
- Automatic Door Closer
- · Side Panel Shown is Optional



# Roof Systems

The Subzero Engineering Polar Cap and Polar Roof systems provide unique, economical, and energy efficient solutions for data center hot aisle and cold aisle containment. Our roof systems are low profile designed for ease of use and to work under fire suppression systems (NFPA).

### **KEY BENEFITS:**

- Data center containment roofs prevent warm air from recirculating into the IT equipment intake.
- Low profile design to operate under cable tray obstructions.
- Designed to work under fire suppression systems.
- Modular design to attach to door and wall systems.
- Clear panels are designed to illuminate aisle.

### **Polar Cap (Retractable Roof System)**



SKU#
3.1.002.21105
3.1.002.21110
3.1.002.21205
3.1.002.21210

4.1.001.51XXX

4.1.002.51XXX

### Polar Cap (Retractable Roof System)

Polar Cap	Retractable Ro	oof 6	0" W x	20'L
Polar Cap	Retractable Ro	oof 6	0" W x	30'L
Polar Cap	Retractable Ro	oof 8	4" W x	20'L
Polar Cap	Retractable Ro	oof 8	4" W x	30'L

### **Polar Roof (Drop Panel System)**




### SKU# Polar Roof (Drop Panel System)

Polar Roof with Clear Anodized Aluminum Frame
Polar Roof with Black Anodized Aluminum Frame

Note: The Polar Roof Drop Panel System is ordered in custom sizes. Polar roof ordered by the sq ft of your aisle.





The Subzero Engineering Polar Cap (patent pending) is a retractable containment roof system that attaches to the top of the racks and forms a ceiling that prevents hot and cold air from mixing. The Polar Cap retractable roof system can be wired into a pre-action smoke detector system. The roof will roll up into the metal cassette in advance of the fire sprinkler. The Polar Roof can also be retracted during maintenance of lights and other periodic inspection items.

### **Frame**

### **PHYSICAL PROPERTIES**

Property: Material: Result:

Tensile Strength Aluminum 22,000 psi

### **FEATURES**

Modular design

### **SIZES**

84" W x 30' L 84" W x 20' L 60" W x 30' L 60" W x 20' L

### **Key Features**

- Modular Design
- Retracting Cover
- Standard Sizes
- · Included Installation Kit
- · Fire Rated Vinyl and Links

### **Options**

• Electrically Actuated Fusible Link

### **Fire Suppression Link**

### **PHYSICAL PROPERTIES**

Property:Units:Result:Heat ActivationDegrees F.135°Maximum LoadLbs.30Minimum LoadLbs.1



### **Vinyl**

### **FLAMMABILITY**

 Property:
 Test:
 Result:

 Flame
 UL94
 V-0

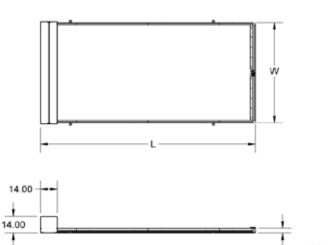
 NFPA
 NFPA 701
 Passed

### **Shipping**

### **PHYSICAL PROPERTIES**

Property:

Ships as packaged components ready for assembly





The Subzero Engineering Polar Roof system is uniquely designed to work under the fire suppression system by utilizing specially designed translucent panels.

In the event of a fire, the panels shrink and drop away to preserve the fire sprinkler pattern. The lightweight drop-in panels have a thickness of only 0.0381 and are completely clear, allowing in the light from overhead lighting systems. Additionally, they can be removed for easy access for overhead maintenance. The panels can be easily customized according to specific length and width.

### **Frame**

### **PHYSICAL PROPERTIES**

Property: Material: Result:

Tensile Strength Aluminum 22,000 psi

### **FEATURES**

Typical size of 55.50" W x 79.50" L

Frame attaches to top of server cabinets

FM Approved for use under sprinkler heads

### **Clear Panels**

### **PHYSICAL PROPERTIES**

Property: Units: Result:
Thickness Mils 15 Mil

Material - Polyvinyl Chloride

### **FLAMMABILITY**

 Property:
 Test:
 Result:

 Smoke Dev.
 ASTM E84
 170

 Flame Spread
 ASTM E84
 20

### Shipping

### **PHYSICAL PROPERTIES**

Property: Result:

Weight 25-50 lbs. Approx.

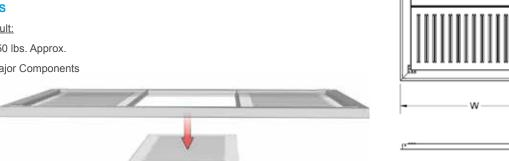
Components 5 Major Components

### **Key Features**

- Custom Sizes
- Small Profile
- · Light Weight
- Clear Panels
- Modular Design
- Included Installation Kit
- Fire Rated Drop Panels

### **Options**

· Clear or Black Anodized Finish



2.00





**Rack Hat Kit** 

3.2.001.11821 3.2.001.11822

3.2.001.11824



SKU#	Rack Hat Kit	SKU#	Rack Hat Strip Doors
3.2.001.10290	Rack Hat Corner 29"	3.2.001.20981	Strip Door Kit 98" x 01'
3.2.001.10291	Rack Hat Kit 29" x 01'	3.2.001.20982	Strip Door Kit 98" x 02'
3.2.001.10292	Rack Hat Kit 29" x 02'	3.2.001.20983	Strip Door Kit 98" x 03'
3.2.001.10293	Rack Hat Kit 29" x 03'	3.2.001.20984	Strip Door Kit 98" x 04'
3.2.001.10294	Rack Hat Kit 29" x 04'	3.2.001.20985	Strip Door Kit 98" x 05'
3.2.001.10295	Rack Hat Kit 29" x 05'	3.2.001.20986	Strip Door Kit 98" x 06'
3.2.001.10296	Rack Hat Kit 29" x 06'	3.2.001.21101	Strip Door Kit 110" x 01'
3.2.001.10560	Rack Hat Corner 56"	3.2.001.21102	Strip Door Kit 110" x 02'
3.2.001.10561	Rack Hat Kit 56" x 01'	3.2.001.21103	Strip Door Kit 110" x 03'
3.2.001.10562	Rack Hat Kit 56" x 02'	3.2.001.21104	Strip Door Kit 110" x 04'
3.2.001.10563	Rack Hat Kit 56" x 03'	3.2.001.21105	Strip Door Kit 110" x 05'
3.2.001.10564	Rack Hat Kit 56" x 04'	3.2.001.21106	Strip Door Kit 110" x 06'
3.2.001.10565	Rack Hat Kit 56" x 05'	3.2.001.21221	Strip Door Kit 122" x 01'
3.2.001.10566	Rack Hat Kit 56" x 06'	3.2.001.21222	Strip Door Kit 122" x 02'
3.2.001.10980	Rack Hat Corner 98"	3.2.001.21223	Strip Door Kit 122" x 03'
3.2.001.10981	Rack Hat Kit 98" x 01'	3.2.001.21224	Strip Door Kit 122" x 04'
3.2.001.10982	Rack Hat Kit 98" x 02'	3.2.001.21225	Strip Door Kit 122" x 05'
3.2.001.10984	Rack Hat Kit 98" x 04'	3.2.001.21226	Strip Door Kit 122" x 06'
3.2.001.11100	Rack Hat Corner 110"	3.2.001.21461	Strip Door Kit 146" x 01'
3.2.001.11101	Rack Hat Kit 110" x 01'	3.2.001.21462	Strip Door Kit 146" x 02'
3.2.001.11102	Rack Hat Kit 110" x 02'	3.2.001.21463	Strip Door Kit 146" x 03'
3.2.001.11104	Rack Hat Kit 110" x 04'	3.2.001.21464	Strip Door Kit 146" x 04'
3.2.001.11220	Rack Hat Corner 122"	3.2.001.21465	Strip Door Kit 146" x 05'
3.2.001.11221	Rack Hat Kit 122" x 01'	3.2.001.21466	Strip Door Kit 146" x 06'
3.2.001.11222	Rack Hat Kit 122" x 02'	3.2.001.21821	Strip Door Kit 182" x 01'
3.2.001.11224	Rack Hat Kit 122" x 04'	3.2.001.21822	Strip Door Kit 182" x 02'
3.2.001.11460	Rack Hat Corner 146"	3.2.001.21823	Strip Door Kit 182" x 03'
3.2.001.11461	Rack Hat Kit 146" x 01'	3.2.001.21824	Strip Door Kit 182" x 04'
3.2.001.11462	Rack Hat Kit 146" x 02'	3.2.001.21825	Strip Door Kit 182" x 05'
3.2.001.11464	Rack Hat Kit 146" x 04'	3.2.001.21826	Strip Door Kit 182" x 06'
3.2.001.11820	Rack Hat Corner 182"		

Rack Hat Kit 182" x 01'

Rack Hat Kit 182" x 02'

Rack Hat Kit 182" x 04'



### **Track**

### **PHYSICAL PROPERTIES**

<u>Property:</u> <u>Material:</u> <u>Result:</u>
Tensile Strength Aluminum 22,000 psi

### **FEATURES**

Modular design

Several standard sizes

### **Fire Suppression Link**

### **PHYSICAL PROPERTIES**

Property:	<u>Units:</u>	Result:
Heat Activation	Degrees F.	135°
Maximum Load	Lbs.	45
Minimum Load	Lbs.	3

### Vinyl

### **FLAMMABILITY**

 Property:
 Test:
 Result:

 Flame
 UL94
 V-0

 NFPA
 NFPA 701
 Passed

### **Shipping**

### PHYSICAL PROPERTIES

Property: Result:

Ships as a packaged kit

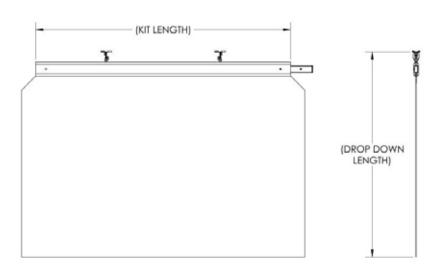
Components 5 Major Components


The Subzero Engineering Rack Hat is the premium vinyl containment system that separates hot or cold airflow by hanging vinyl partitions from the ceiling. Aluminum tracks are mounted to the ceiling and uniquely sized vinyl is hung from the track. The fire resistant vinyl comes in these standard drop down sizes: 26", 52", 94", 106", 118", 142" and 178". The aluminum track comes in these standard lengths: 1', 2', 3', 4', 5' and 6'. The Rack Hat system provides a seamless corner for optimum efficiency and ideal aesthetics within the containment. The Rack Hat's modular and easy-to-assemble kit-based design makes it the industry's best, low-cost containment solution

### **Key Features**

- Modular Design
- Fire Resistant Vinyl (NFPA)
- ESD Resistant
- · No Tools Required
- · 360° Ceiling Grid Attachment
- All Inclusive Kits
- FM/UL Listed Links
- Seamless Corner System

- Corner Kit
- Electro Thermal Link (ETL)





### **Vinyl**

### **FLAMMABILITY**

 Property:
 Test:
 Result:

 Flame
 UL94
 V-0

 NFPA
 NFPA 701
 Passed

The Strip Door kit includes a high-grade aluminum track, UL/FM rated fire suppression links, and an electrostatic discharge (ESD) fire resistant vinyl. The door is custom fit to your aisle ends, and it can be installed on a dropceiling grid or be hung onto any stationary ceiling system such as cable trays, U-Channel, or directly into a variety of ceiling materials. Our Strip Door system can be used in a variety of applications to create partitions while allowing access. The Strip Door can attach to the ceiling on the same aluminum track system as the Rack Hat partition system. Components slide together easily, securely and can quickly be reconfigured. The ESD fire resistant clear vinyl hangs down from ceiling to floor.

### **Key Features**

- Modular Design
- Fire Resistant Vinyl (NFPA)
- ESD Resistant
- · No Tools Required
- 360° Ceiling Grid Attachment
- All Inclusive Kits
- FM/UL Listed Links





Custom sized panels can be used to contain aisles that have fire suppression systems within it. Panels can be made out of a variety of standard materials or custom materials of your choice.

The entire Subzero Engineering product line is modular in design. This allows us to connect one piece to another without any problems. Doors, walls, roofs, even our cabinets all connect together with the same system.





SKU#	I-40 Panels	SKU#	I-25 Panels
Clear Anodized Finish	1	Clear Anodized Finish	
4.1.401.30005	I-40 Floor Panel (under 9")	4.1.251.30005	I-25 Floor Panel (under 9")
4.1.401.30010	I-40 Floor Panel (9" - 25")	4.1.251.30010	I-25 Floor Panel (9" - 25")
4.1.401.30015	I-40 Floor Panel (25" - 50")	4.1.251.30015	I-25 Floor Panel (25" - 49")
4.1.401.31005	I-40 Over Rack Panel (under 9")	4.1.251.31005	I-25 Over Rack Panel (under 9")
4.1.401.31010	I-40 Over Rack Panel (9" - 25")	4.1.251.31010	I-25 Over Rack Panel (9" - 25")
4.1.401.31015	I-40 Over Rack Panel (25" - 50")	4.1.251.31015	I-25 Over Rack Panel (25" - 49")
4.1.401.31020	I-40 Over Rack Sliding Access		
	Panel (9" - 25")	4.1.251.32005	I-25 Roof Panel (under 9")
4.1.401.31025	I-40 Over Rack Sliding Access	4.1.251.32010	I-25 Roof Panel (9" - 25")
	Panel (25" - 50")	4.1.251.32015	I-25 Roof Panel (25" - 49")
4.1.401.32005	I-40 Roof Panel (under 9")	Dianis Amadicad Finish	
4.1.401.32010	I-40 Roof Panel (9" - 25")	Black Anodized Finish	
4.1.401.32015 I-40 Roof Panel (25 - 50")	4.1.252.30005	I-25 Floor Panel (under 9")	
		4.1.252.30010	I-25 Floor Panel (9" - 25")
Black Anodized Finish	1	4.1.252.30015	I-25 Floor Panel (25" - 49")
4.1.402.30005	I-40 Floor Panel (under 9")		
4.1.402.30010	I-40 Floor Panel (9" - 25")	4.1.252.31005	I-25 Over Rack Panel (under 9")
4.1.402.30015	I-40 Floor Panel (25" - 50")	4.1.252.31010	I-25 Over Rack Panel (9" - 25")
		4.1.252.31015	I-25 Over Rack Panel (25" - 49")
4.1.402.31005	I-40 Over Rack Panel (under 9")		
4.1.402.31010	I-40 Over Rack Panel (9" - 25")	4.1.252.32005	I-25 Roof Panel (under 9")
4.1.402.31015	I-40 Over Rack Panel (25" - 50")	4.1.252.32010	I-25 Roof Panel (9" - 25")
		4.1.252.32015	I-25 Roof Panel (25" - 49")
4.1.402.31020	I-40 Over Rack Sliding Access		
	Panel (9" - 25")		
4.1.402.31025	I-40 Over Rack Sliding Access		
	Panel (25" - 50")		mined by smallest width or height
4.4.400.00005	LAO Deef Benel ( L. O.)	-	ou have a panel that measures 5"
4.1.402.32005	I-40 Roof Panel (under 9")		the SKU for (under 9"). If you have
4.1.402.32010	I-40 Roof Panel (9" - 25")	a panel that measures 32" x 58" it will fall under the	
4.1.402.32015	I-40 Roof Panel (25" - 50")	SKU for (25" - 49").	



**Frame** 

### **PHYSICAL PROPERTIES**

<u>Property:</u> <u>Material:</u> <u>Result:</u>
Tensile Strength Aluminum 22,000 psi

### **FEATURES**

Frame attaches to floor Ships fully assembled

### **Clear Panels**

### **PHYSICAL PROPERTIES**

 Property:
 Test:
 Result:

 Thickness
 .125"

 Rockwell H.
 ASTM D785
 M-100

 Tensile Strength
 ASTM D638
 11M psi

 Light Trans.
 ASTM D1003
 91-92%

### **FLAMMABILITY**

 Property:
 Test:
 Result:

 Smoke Dev.
 ASTM E84
 385

 Flame Spread
 ASTM E84
 140

 Horizontal Burn
 ASTM D635
 1.18 in/min

 UL Horizontal
 UL94
 94 HB

### **Shipping**

### **PHYSICAL PROPERTIES**

Property: Result:

Weight 15-17 lbs. Approx.

Components 1 Major Component

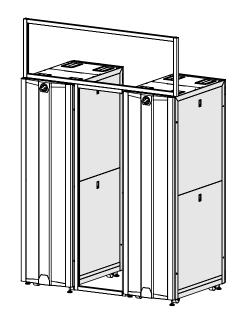
Missing cabinets, uneven aisle ends, and cityscape cabinet heights presents a challenge to many containment designs.

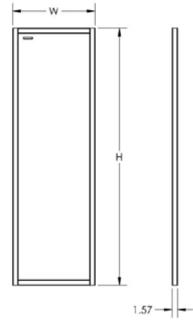
Subzero Engineering Wall Panels easily fill in all sizes of gaps to create one continuous containment solution.

### **Key Features**

- Custom Sizes
- Rigid Design
- Clear Panels
- Modular Design
- · Included Installation Kit
- Attaches to other Subzero
   Engineering Products

- Clear or Black Anodized Finish
- Over Rack or Floor Mounted







The Subzero Engineering I-25 Wall Panels feature the same gap filing capabilities as the I-40 panels, with a thinner, lighter design.

### **Frame**

### **PHYSICAL PROPERTIES**

Property: Material: Result:

Tensile Strength Aluminum 22,000 psi

### **FEATURES**

Frame attaches to floor Ships fully assembled

### **Clear Panels**

### **PHYSICAL PROPERTIES**

 Property:
 Test:
 Result:

 Thickness
 .125"

 Rockwell H.
 ASTM D785
 M-100

 Tensile Strength
 ASTM D638
 11M psi

 Light Trans.
 ASTM D1003
 91-92%

### **FLAMMABILITY**

 Property:
 Test:
 Result:

 Smoke Dev.
 ASTM E84
 385

 Flame Spread
 ASTM E84
 140

 Horizontal Burn
 ASTM D635
 1.18 in/min

 UL Horizontal
 UL94
 94 HB

### **Shipping**

### PHYSICAL PROPERTIES

Property: Result:

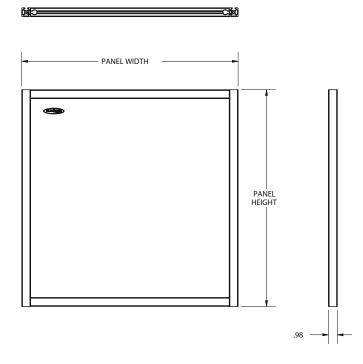
Weight 15-17 lbs. Approx.

Components 1 Major Component

### **Key Features**

- Custom Sizes
- Rigid Design
- Clear Panels
- Modular Design
- Included Installation Kit
- Attaches to other Subzero
   Engineering Products

- Clear or Black Anodized Finish
- Over Rack or Floor Mounted





### **The Cube (Cable Cutout Cover)**



SKU#
3.4.000.10404
3.4.000.10424
3.4.000.10440
3.4.000.10606
3.4.000.10612
3.4.000.10618
3.4.000.10624

### **Fire Proof Cutout Cover**

Fire Proof Cube 4" x 4"
Fire Proof Cube 4" x 24"
Fire Proof Cube 4" x 40"
Fire Proof Cube 6" x 6"
Fire Proof Cube 6" x 12"
Fire Proof Cube 6" x 18"
Fire Proof Cube 6" x 24"

### SKU# Fire Proof Cutout Cover (continued)

3.4.000.10640	Fire Proof Cube 6" x 40"
3.4.000.10678	Fire Proof Cube 6" x 78"
3.4.000.10909	Fire Proof Cube 9" x 9"
3.4.000.10914	Fire Proof Cube 9" x 14"
3.4.000.10918	Fire Proof Cube 9" x 18"
3.4.000.10924	Fire Proof Cube 9" x 24"
3.4.000.11212	Fire Proof Cube 12" x 12"
3.4.000.11218	Fire Proof Cube 12" x 18"
3.4.000.11224	Fire Proof Cube 12" x 24"
3.4.000.11616	Fire Proof Cube 16" x 16"
3.4.000.11620	Fire Proof Cube 16" x 20"
3.4.000.11624	Fire Proof Cube 16" x 24"
3.4.000.12024	Fire Proof Cube 20" x 24"
3.4.000.12424	Fire Proof Cube 24" x 24"
3.4.000.12430	Fire Proof Cube 24" x 30"

Custom sizes available.

### **CRACup AC Extension**



SKU#

3.1.000.40005 3.1.000.40010

### **CRACup AC Extension**

CRACup AC Extension
CRACup AC Extension Door

### **Velocity Adjustor**



### SKU#

3.4.000.20005 3.4.000.20010 3.4.000.20015 3.4.000.20020 3.4.000.20025

### **Velocity Adjustor**

Velocity Adjustor 6" x 24"
Velocity Adjustor 12" x 24"
Velocity Adjustor 18" x 24"
Velocity Adjustor 24" x 24"
Velocity Adjustor 24" x 32"

### **Polar Booth**



### SKU#

4.1.151.35005 4.1.151.35010 4.1.151.35015

### **Polar Booth Isolated Equipment Containment**

Polar Panel Booth Clear Anodized (under 25")
Polar Panel Booth Clear Anodized (25"-50")
Polar Panel Booth Clear Anodized (over 50")

### **Egg Crate Ceiling Grille**



### SKU#

3.4.000.30005 3.4.000.30010

### **Egg Crate Ceiling Grille**

2' x 2' Pkg of 30 2' x 4' Pkg of 15



### **Outside Cover**

### **PHYSICAL PROPERTIES**

Property:	<u>Units:</u>	Resu	ult:
Thread Count	#/in	Warp: 54	Fill: 48
Tensile Strength	Lbs/in	Warp: 180	Fill: 175
Thickness	Mils	5-6	
Afterglow Time	Seconds	Warp:1.5	Fill: 1.5
Char Length	Inches	Warp: .70	Fill: 1.5
After flame	Seconds	Warp: 1.0	Fill: 1.0
Tearing Strength	Lbs.	Warp: 8.0	Fill: 7.5

### **STANDARD SIZES**

4" x 4"	6" x 6"	9" x 9"	12" x 12"
4" x 24"	6" x 12"	9" x 14"	12" x 18"
	6" x 18"	9" x 18"	12" x 24"
	6" x 24"	9" x 24"	
	6" x 40"		
16" x 16"	18" x 18"	20" x 24"	24" x 24"
16" x 20"	18" x 24"		24" x 30"
16" x 24"			

### **FEATURES**


Will not ignite Designed to meet:
Will not melt NFPA 258
Will not drip NFPA 701 (UL-214) Small
Flexible Scale

**FLAMMABILITY** 

Will not shrink or stretch

Will not rot

Minimal smoke emission

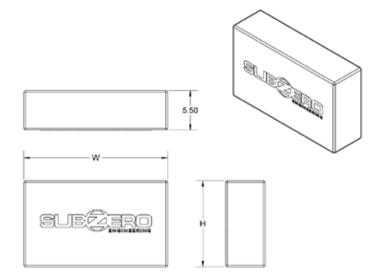



The Subzero Engineering Cube cable cutout cover is the most effective way to fill-in openings in your raised floor. The Cube comes in a variety of sizes that will cover any opening required.

The Cube is made of a fireproof material and installation is easy. Simply compress or squeeze The Cube, place into the opening, and release! The Cube will instantly fill-in all around the raised floor opening (top, bottom, and side). The Cube is specifically engineered with a 5-1/2" depth so that it fully seals the floor penetration.

### **Key Features**

- Stock Sizes
- Custom Sizes Available
- Fire Rated
- · Easy to Install
- · No Tools Required
- Versatile





**Shell** 

### **PHYSICAL PROPERTIES**

Property: Results:

Material 22 Gauge Steel

Size 36" H x 72" W x 32" D

Weight 100 lbs. Approx

### **FEATURES**

**Custom Colors** 

### **Shipping**

### **PHYSICAL PROPERTIES**

Property: Result:

Ships as a packaged kit

Components 4 Major Components

The Subzero Engineering CRACup is an extension used on the Computer Room Air Conditioning (CRAC) unit and is a key element in the separation of hot and cold airflow.

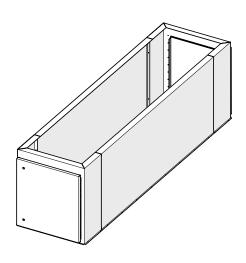
The CRACup is designed to prevent the mixing of the CRAC unit intake air with the ambient air and exclusively directs the hot exhaust air coming from the server racks directly into the CRAC unit intake. Studies have shown that the cooling capacity of the CRAC unit increases when hotter and dryer air is going into the CRAC.

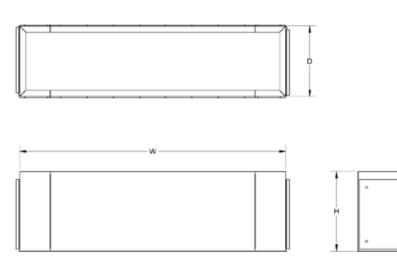
### **Key Features**

- Custom Sizes
- · Included Installation Kit

### **Options**

Access Doors







### **Outside Cover**

### **PHYSICAL PROPERTIES**

Property:	<u>Units:</u>	Resu	lt:
Thread Count	#/in	Warp: 54	Fill: 48
Tensile Strength	Lbs/in	Warp: 180	Fill: 175
Thickness	Mils	5-6	
Afterglow Time	Seconds	Warp:1.5	Fill: 1.5
Char Length	Inches	Warp: .70	Fill: 1.5
After flame	Seconds	Warp: 1.0	Fill: 1.0
Tearing Strength	Lbs.	Warp: 8.0	Fill: 7.5

### **FEATURES**

Will not ignite

Will not melt

Will not drip

Flexible

Will not shrink or stretch

Will not rot

Minimal smoke emission

### **FLAMMABILITY**

Designed to meet:

NFPA 258

NFPA 701 (UL-214) Small Scale

### STANDARD SIZES

6" x 24"	24" x 24"
12" x 24"	24" x 32"


18" x 24"

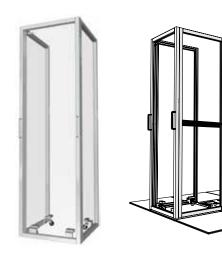
The Subzero Engineering Velocity Adjustor is the most efficient way to balance subfloor air pressure in data centers.

The Velocity Adjustor is designed to lower velocity at the AC discharge to eliminate subfloor vortices that are formed when two high velocity currents of air converge. Slowing the air increases pressure, and this in turn creates a consistent supply of air to any part of the data center. The supply airflow through the subfloor plenum is the foundation of any cooling program.

### **Key Features**

- · Easy to Install
- Constructed of Non-flammable Material
- Provides Consistent Air Supply
- · Custom Sizes Available





A common problem is supplying cold air to equipment that is not in a rack row or aisle. The Polar Booth contains the supply air to the equipment intake only and ensures both a uniform and predictable temperature to all isolated IT equipment.

The Polar Booth can be used to contain either cold supply air, or direct hot exhaust air away, making it a perfect solution for equipment that is not in a dedicated hot or cold aisle configuration.

### **Frame**

### **PHYSICAL PROPERTIES**

Property: Material: Result: Tensile Strength Aluminum 22,000 psi

### **FEATURES**

Rolls easily on casters

### **Clear Panels**

### **PHYSICAL PROPERTIES**

Property: Result: Test: Thickness .125" Rockwell H. ASTM D785 M-100 Tensile Strength ASTM D638 11M psi Light Trans. **ASTM D1003** 91-92%

### **FLAMMABILITY**

Property: Test: Result: 385 Smoke Dev. ASTM E84 Flame Spread ASTM E84 140 Horizontal Burn ASTM D635 1.18 in/min **UL** Horizontal UL94 94 HB

### **Key Features:**

- Custom Sizes
- Rigid Design
- Clear Panels
- · Moves and Positions Easily

### **Options:**

Clear or Black Anodized Finish



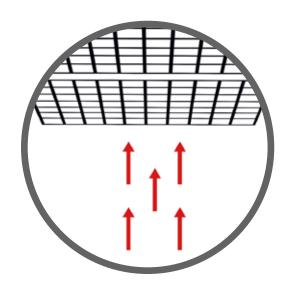






Our Egg Crate Ceiling Grille airflow management solution is an important tool in helping design an energy efficient data center. It is designed to work with the natural properties of rising hot air.

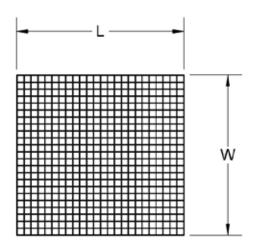
The Subzero Engineering Egg Crate Ceiling Grille is used most effectively with hot aisle containment to allow hot IT equipment exhaust air to pass into the drop ceiling void and be directed back to the AC unit. This allows for warmer, dryer air to return to the AC unit. As a result, the AC unit functions more efficiently and can provide increased cooling.

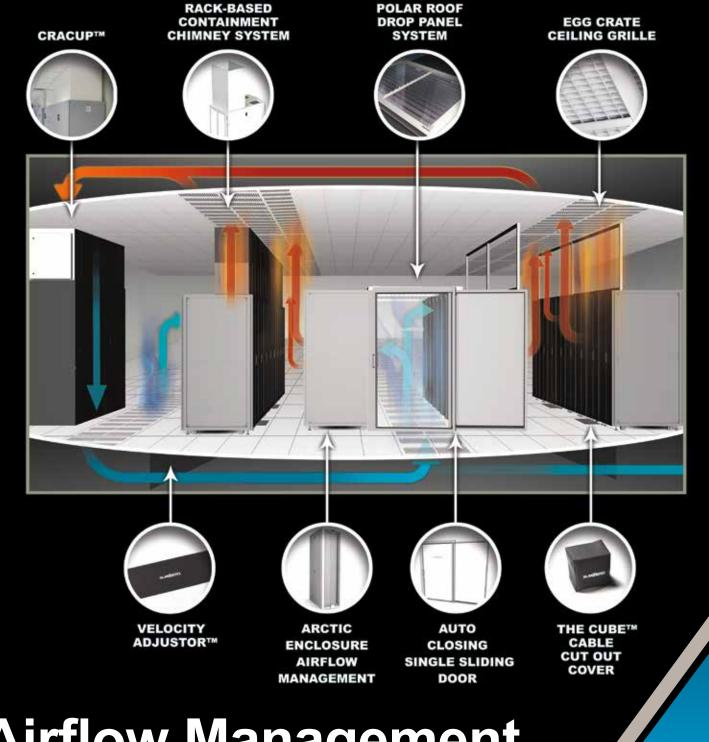


### **Key Features:**

- Easy Installation
- Standard Sizes

- 2' W x 2' L
- 2' W x 4' L





# Airflow Management Products

The diagram above shows how Subzero Engineering's airflow management products can be used effectively in directing hot and cold airflow within a data center.



# Arctic Enclosure Racks & Cabinets

No airflow management offering would be complete without having an enclosure that emphasizes airflow management practices. Remember in a contained environment 60%+ of your containment integrity is based on the enclosures themselves! Check out the Arctic Enclosure and see why it was designed with airflow in mind!

The Subzero Engineering Arctic Enclosure has the market-leading open area in our door systems. Moreover the enclosure was engineered out of the box to ensure supply air can only pass through the IT load. Simply stated, the exhaust airflow is prevented from passing back across this barrier.

Additionally, our enclosures boast some of the strongest static and dynamic load ratings in the industry. We are also offering a turnkey solution where we can pre-configure rail locations, cable management solutions and even power offerings.



**Enclosure features:** 

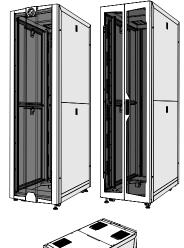
- Enclosure designed from the start ensuring all 5 airflow fault areas are sealed
- Sleek, one of a kind, push-to-open standard offering (alternative handles also available)
- Market leading 81%+ perforation pattern
- Assorted door styles available:
  - · Single full perforated
  - · Split full perforated
  - Split solid
- · Market leading dynamic & static load rating
- Simple & easy integration to all containment solutions
- Top panel with customizable opening areas that have day 2 removability
- Full assortment of divider and side panel offering available including cable passthrough options
- 19 inch EIA-310 vertical mounting rails with RU designated markings
- Our own mesh cable management offering available, and can be pre-installed where you want
- Grounding pre-installed
- Color: Subzero polar white, black, & color matching available (Multi-color capabilities
  - enclosure frame, mesh, door frame, accessories, etc.)
- · Shipping weight: 318 lbs.

The Subzero Arctic Enclosure was designed to support the dynamic needs of today's data centers by supporting airflow management needs out of the box. This enclosure can support all types of data center demands from low density, to high density; data closets, to enterprise data centers. All potential air leakage areas around the front perimeter of the enclosure are completely closed off. Our market leading 81%+ open perforation pattern on all perforated door options will be the most robust feel; you will be hard pressed to find this stability even in other solid door types. This enclosure is completely customizable and can be configured with all the cable management, power, accessories and so much more as a complete turnkey solution directly to you.

#### **Key Features**

- EIA 310-D compliant for 19" equipment
- Mounting Hardware:
  #10-32 cage nuts and screws (qty. 50)
- Static weight load capacity: 3,000 pounds
- Dynamic weight load capacity: 2,400 pounds

INTERNAL HEIGHT	EXTERNAL HEIGHT	EXTERNAL WIDTH	EXTERNAL DEPTH
<b>42</b> U	80.65"	24" (609.60 mm) 30"	42.36" (1075.95 mm)
		(762 mm)	
	(2048.51 mm)	24"	
		(609.60 mm)	48.36"
		30"	(1228.35 mm)
		(762 mm)	
45U		24"	
		(609.60 mm)	42.36"
		30"	(1075.95 mm)
	85.9"	(762 mm)	
	(2181.86 mm)	24"	
		(609.60 mm)	48.36"
		30"	(1228.35 mm)
		(762 mm)	







An airflow management portfolio is not complete without incorporating all three varieties of containment system options: cold aisle, hot aisle, and rack-based containment.

Our chimney solutions are fully height adjustable to minimize impact on site conditions without having to drill or allow for penetrations within the airflow pathway. The chimney offering is near tool-less and installs in a minute or less on all of our enclosures, even Day 2. Our rack-based containment solutions can be used 1 to 1 (1:1) directly connected to the return plenum, but can also support a 1 to many (1:n) configuration through a shared rear plenum within our enclosures.

The possibilities are endless with Subzero Engineering.



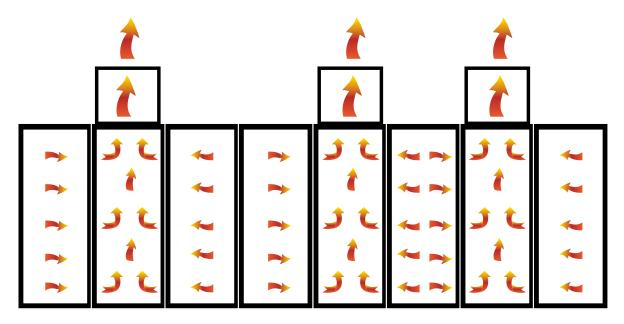
The Rack-Based Containment System is a chimney solutions that is completely height adjustable to minimize impact on site conditions without having to drill or allow for penetrations within the airflow pathway.

The chimney offering is near tool-less and installs in a minute or less on all Subzero Arctic Enclosures, even Day Two (2).

The Rack-Based Containment solutions can be used 1 to 1 (1:1) directly connected to the return plenum, but can also support a 1 to many (1:n) configuration through a shared rear plenum within our enclosures.

#### **Key Features**

- Can be mounted on all Subzero Arctic
   Enclosures on Day 1 or 2 and can adapt to all
   3rd Party Enclosures
- Mounting hardware: included and system is fully height adjustable and installs in a minute or less
- For enclosure densities up to 25kW and beyond




Chimney systems can be adapted to allow more than one cabinet to discharge heat through one chimney.



Even great product requires professional installation. One thing we have learned over the years is that nothing is perfectly plumb. Often an installation requires working around cabinets that are not set properly, ceilings that are not flat, floors that are not square and gaps that are not called out in drawings.

Let our professional team work through all the fit and finish issues. The end result will be a great looking functional system that will last a long, long time. In fact, use our installers, double your warranty!





# **Environmental Monitoring System**

Data Center Infrastructure Management (DCiM) is a growing trend that helps data center managers keep track of power, cooling, and IT equipment requirements and changes. Subzero Engineering simplifies the tracking of the power and cooling environmental information. Our PolarXpress system can be monitored at your desktop, iPhone, or even on our Intelligent Containment Environment (ICE) Door.

With just a glance you can determine if any cabinet intake temperature, relative humidity, or PUE is within acceptable operating conditions.

Inexpensive, accurate, easy to deploy, easy to read.

#### Easy to read, easy to deploy.

PolarXpress is a wireless, web-based environmental monitoring system with real time PUE measurement. It allows you to monitor:

- Temperature
- Humidity
- · Power usage effectiveness
- · Water leak detection
- · Object presence with IR motion
- · Open/closed positions of racks or doors
- · Data center lighting status

It provides Email and SMS alerts if any user set threshold is crossed. It trends and graphs the various changes to any of the data points monitored.

The sensors are wireless, allowing for quick and easy set up. We do all of the set up work before any hardware arrives. Your specific data center floor plan is developed and uploaded into the data base. Your racks are then created and placed on the floor plan. Sensors are logged in to the appropriate places on the racks within the program and then tagged so that they can be installed in the appropriate location on the floor. Once the gateways are plugged in the system immediately starts reporting back to the web based user interface. And best of all, we take care of all of it for you. You pay as little as \$10 a month per sensor and we manage it for you. Sensor failure...not your problem we send a new one free. New sensors become available, no worries we will add them in at no charge, only their monthly cost. Trouble shooting and tech support are included.

## **PolarXpress**™



Environmental Monitoring

Easy Wireless Sensor Deployment

Notification & Alerting

PUE Measurement & Trend

Subscription Based





Subzero Engineering introduces a cutting-edge product that gives you an information access portal at the end of every aisle – the patent pending ICE Door.

Maintain your airflow management integrity and reap the most from your containment solution. The ICE Door provides an information access portal for your entire aisle at the aisle end door. By providing you access to the critical information you demand outside the aisle you can dramatically reduce the number of times you break your containment barrier.

#### **ICE Door**

At Subzero Engineering we are advocates of the philosophy that the best way to reduce energy consumption and increase cooling capacity is to install a custom designed containment solution in your data center. We also uphold the philosophy that you should maintain the integrity of your containment solution by limiting how often you break the containment barrier. The ICE Door provides an information access portal for your entire aisle at the aisle end door. By providing you access to the critical information you demand outside the aisle, instead of inside the aisle, you can dramatically reduce the number of times you break your containment barrier.

The ICE Door provides an aisle end door-mounted tablet computer capable of displaying information relevant to the environmental and operational conditions existing within the containment area. This information can include rack inlet and outlet temperature and humidity, above and below raised floor differential pressure, rack doors open and closed indication, light presence, motion presence and water leak detection. Depending on the hardware and software utilized in conjunction with the tablet computer display, the potential also exists to provide control commands to the data center cooling chain such as CRAC and CRAH temperature and humidification set points, chilled water set points, fan speed set points and pump speed set points.

Many DCiM software platforms are web-enabled, allowing you the capability to present their data by means of any web browser that has been provided access to the platform. The ICE Door can utilize any browser supported by the tablet computer to monitor and control the data provided by the DCiM operational platform that is web-enabled and allows this feature. With multi platform functionality, you can decide which tablet computer works best for your data center.

Information Access Portal

Monitor Poll Control

Multi-platform Functionality

Maintains Containment Integrity

Aisle End Monitoring

Increased Security

Endless Apps






Agility, Innovation, and Custom Design.

Our design and manufacturing process allows for unique and custom solutions. Our teams have designed and created graphics and displays that resemble Hollywood movie sets.

Tell us what you envision. We will make it into a reality













Subzero Engineering introduces a new line of technical furniture designed to enhance workflow in the data center environment. Utilizing our industry expertise, Subzero has designed a unique line of technical furniture that is perfectly suited for the data center environment. Each item is fully customizable and is made of aluminum to ensure full recyclability.

Combined, our team of designers and our manufacturing prowess gives us the ability to create numerous technical furniture solutions.

- · Technical Lab Benches
- · Flat Panel Work Stations
- · Modular Cart Solutions
- Custom Wall and Privacy Panels
- · Custom Furniture



The Data Center Display Desk features a modular design that can be incorporated with a host of options allowing you to build a custom display solution. The electronic height-adjustable work surface offers adjustments with just a touch of a button and allows the user to save 3 positions in memory.

The Data Center Display Desk chassis is comprised of aluminum construction, with a non-magnetic, non-corrosive, non-toxic design, superior strength, and is entirely recyclable.

#### **PHYSICAL PROPERTIES**

Property:Material:Result:Tensile StrengthAluminum22,000 psi

#### **FEATURES**

Typical size of 47.00" L x 23.00" W 30.00" H  $\,$ 

Supports up to 900 lbs.

Fixed shelves

#### **OPTIONS**

Monitor Holder

Tool Holder

Upright

Overhang

Lights

Power Distribution

#### **Key Features**

- Supports 450 900 lbs
- Multiple flat panel display arms to create a custom solution
- Power distribution units (PDU)
- · Integrated cable management
- Uninterruptible power supplies (UPS)
- Modular hardwired power systems
- · Technical storage
- · Suspended CPU caddies
- · Computer docks

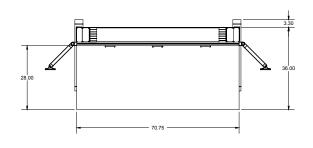
#### **Shipping**

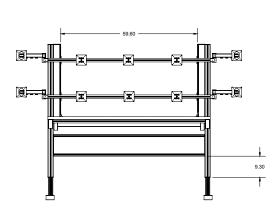
#### **PHYSICAL PROPERTIES**

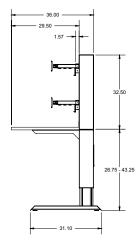
Property: Result:

Weight 250 lbs. Approx.

Components 5 Major Components









The Data Center Lab Bench is easy to use and can be customized to meet your technical and environmental needs. Four desk models are available with multiple size variations including options that provide an automatic height adjustment system with just a touch of a button.

Data center furniture accessories provide complete flexibility and include options in shelving and storage, cable and tool management, power, lighting, and wallboards. The Data Center Lab Bench chassis is comprised of aluminum construction, with a non-magnetic, non-corrosive, non-toxic design, superior strength, and is entirely recyclable.

#### **PHYSICAL PROPERTIES**

Property: Material: Result:

Tensile Strength Aluminum 22,000 psi

#### **FEATURES**

Typical size of 47.00" L x 23.00" W 30.00" H Supports up to 900 lbs.

Fixed shelves

#### **OPTIONS**

Monitor Holder

Tool Holder

Upright

Overhang

Lights

Power Distribution

#### Shipping

#### PHYSICAL PROPERTIES

Property: Result:

Weight 250 lbs. Approx.

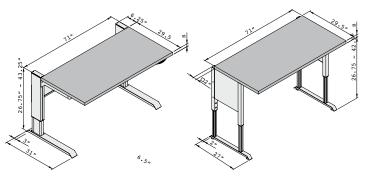
Components 5 Major Components

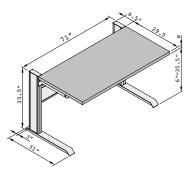
#### **Key Features**

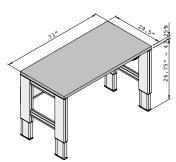
- · Lightweight
- Exceptional Carrying Capacity
- Optimized Chassis
- Ergonomic
- Flexible
- · Lots of Accessories

#### **Options**

- Monitor Holder
- Tool Holders
- Fixed Shelves
- Lights
- Document Holders
- Auto or Manual Height Adjustment
- Parts Containers







## **Our Mission**

Design, construct, and install quality, custom, intelligent products so as to ensure customer satisfaction and efficient, profitable operations while establishing Subzero Engineering as the industry leader.













### **Managing What Matters**





#### **SUBZERO ENGINEERING**

228 West 12300 South Denali Bldg. Suite 108 Draper, UT 84020

- 801.810.3500
- 866.810.3509
- info@subzeroeng.com
- www.subzeroeng.com

© 2013 Subzero Engineering. All rights reserved.

Proprietary Notice: The information contained in this catalog is the sole property of Subzero Engineering.

Any reproduction in part, or as a whole without the written permission of Subzero Engineering is prohibited. Design and specifications are subject to change without notice.